# THE PINNACLE

ARISE ROCHEDALE



# Introducing The Pinnacle, a new benchmark for contemporary living within a unique elevated location in southern Brisbane.

Pask Group is proud to present The Pinnacle, the most prestigious residential precinct to grace the already successful Arise master planned community, home to over 1500 residents. Commanding an incredible position on the highest land in Rochedale, these highly sought after homesites provide residents with an unparalleled opportunity to build in a vibrant neighbourhood enriched by green parklands in one of Brisbane's most affluent and in demand suburbs.

# PASKGROUP™ 50 FIFTY SEARS







ALL IMAGES ARE INDICATIVE ONLY.

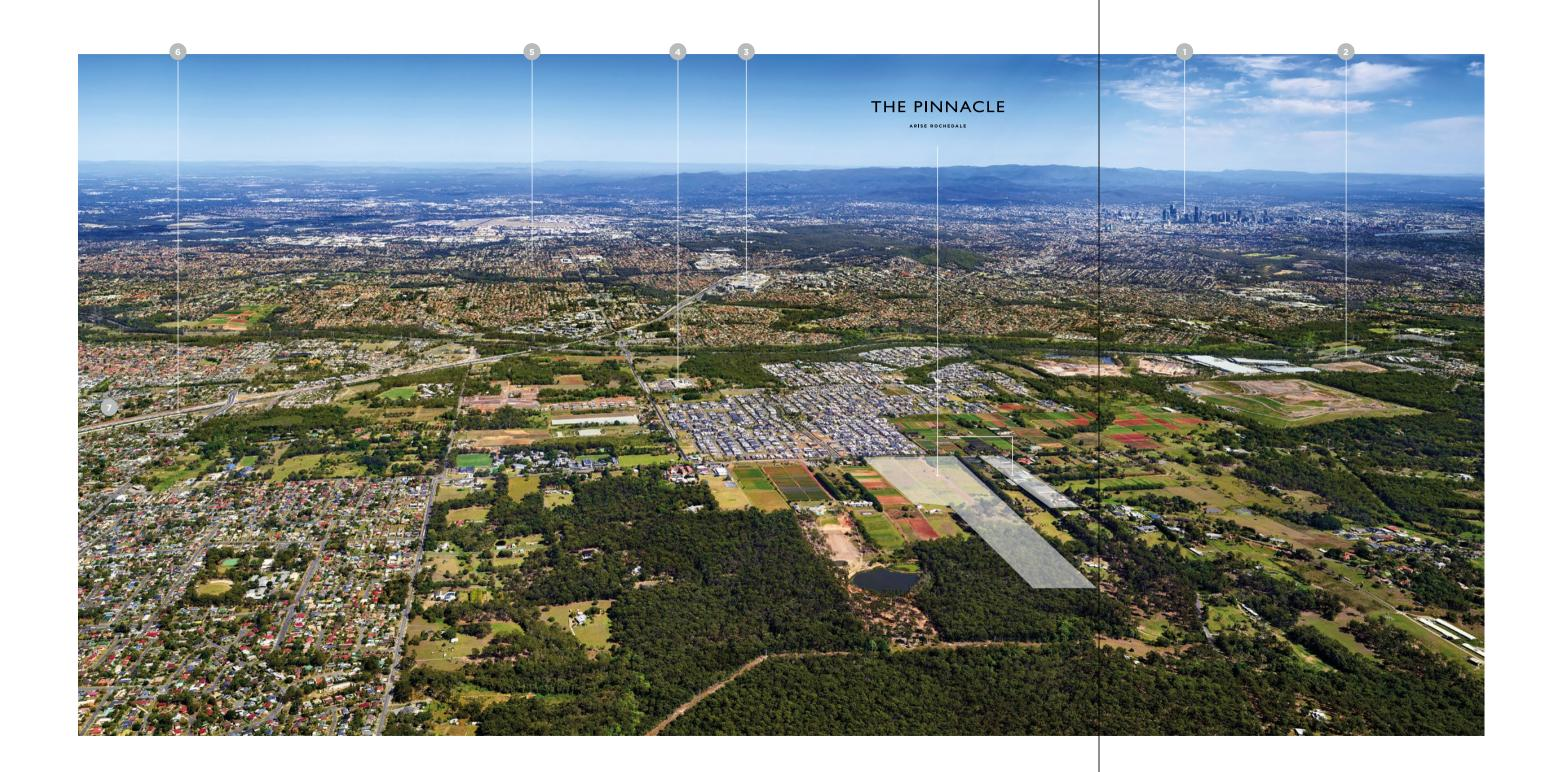
# Built on community spirit and thoughtfully planned to bring an extraordinary vision of residential living to life.

The Pinnacle is a welcome addition to one of Brisbane's finest master planned environments, coupling a premium location with wide tree-lined streets, lush green parklands with cutting edge playground and nearby modern amenities to deliver Rochedale's premier residential community. Sitting in an exclusive elevated position, each homesite offers impressive panoramic views of the Brisbane skyline.

A NEW CHAPTER IN THE CONTINUING SUCCESS OF ARISE AT ROCHEDALE







# Ideally located with unparalleled access to Brisbane and the Gold Coast.

The Pinnacle represents the ultimate setting for residents, located just 20 minutes from Brisbane's CBD\* and only minutes from the shopping, dining and entertainment hubs of Sunnybank Plaza and Westfield Garden City.

With convenient connections to the MI, the Gateway and Pacific Motorways, residents have easy access to the Brisbane International Airport and the brilliant white sands of the Gold Coast. In addition, the Rochedale high frequency Brisbane Metro line expected to be completed by late 2023 will add further connectivity to the region.

\*Approximate drive times based on distance.

1 Brisbane C

2 Gateway Motorway M I

**3** Westfield Garden City

4 | Rochedale Village

5 Sunnybank

6 Pacific Motorway M I

7 | Gold Coast



# Enjoy a central location with unlimited amenities just minutes away.

The Pinnacle is ideally situated just around the corner from the shopping hub of Rochedale Village, as well as several private and public primary and secondary schools, colleges, early learning centres and two Griffith University campuses. Adding another level of practicality, an extensive local public transport bus network connects the community to nearby facilities including family medical centres and the Sunnybank Private Hospital.

#### EDUCATION

Rochedale State Primary School — 1.1km	<b>20</b>   Bus Stop to CBD – 2.4km
Redeemer Lutheran College – 1.7km	21   Eight Mile Plains Metro Busw
Rochedale State High School – 3km	<b>22</b> Bus Stop to CBD – 1.6km
St Peters Catholic Primary School – 2.5km	23   Kuraby Train Station – 8.5kn
Eight Mile Plains State Primary School – 4km	<b>24</b>   Fruitgrove Train Station – 10.
Griffith University Mount Gravatt Campus — 11.3km	<b>25</b> Runcorn Train Station – 8.6k

#### SHOPPING

9	Rochedale Markets – 1.7km
10	Westfield Garden City – 6.1km
11	Sunny Park Shopping Centre – 7.4km
12	Sunnybank Plaza — 7.5km
13	Rochedale Village – 3. l km
14	Proposed Future Retail – 1.5km
15	Eight Mile Plains Shopping Centre — 51
16	Rochedale Shopping Centre – 3.1km
17	Underwood Marketplace – 6.9km

#### **18** Warrigal Square Shopping Centre – 6km **19** | Market Square Shopping Centre – 7.2km

**7** Griffith University Nathan Campus – 10.9km **8** Rochedale South State School – 2.8km

#### TRANSPORT

0	Bus Stop to CBD – 2.4km	34	Strawberry Fields Place – 2.5km
1	Eight Mile Plains Metro Busway Station – 3.5km	35	Pask Family Park — 1.6km
2	Bus Stop to CBD — 1.6km	36	Kev Vanstone Park – 700m
3	Kuraby Train Station – 8.5km	37	Rochedale District Sports Club – 2km
4	Fruitgrove Train Station – 10.5km	38	Maisie Dixon Park – 5.8km
5	Runcorn Train Station – 8.6km	39	Wishart Community Park – 6.9km
6	Altandi Train Station – 8.1km	40	Hibiscus Sports & Swimming Complex – 8.6kr
7	Sunnybank Train Station – 9km	41	Nathan Park Playing Fields — 8.7km

#### ENTERTAINMENT

28	Event Cinemas, Garden City – 8km	42	
29	Hoyts Cinemas, Sunnybank Plaza — 7.5km	43	
		44	
HEA	LTH & WELLBEING	45	

#### **30** Wishart Medical Centre – 5.1km

31	Sunnybai	nk Priva	ite Ho	spital -	- 7.4

**32** Medicross Rochedale – 3.1km


**33** Rochedale Family Practice – 4km

#### PARKS

1	
35	Pask Family Park — 1.6km
36	Kev Vanstone Park – 700m
37	Rochedale District Sports Club – 2km
38	Maisie Dixon Park – 5.8km
39	Wishart Community Park – 6.9km
40	Hibiscus Sports & Swimming Complex – 8.6km
41	Nathan Park Playing Fields — 8.7km

#### CHILDCARE

42	Good Start Early Learning Eight Mile Plains – 4km
43	Bright Future Early Education Centre – 4.4km
44	Kuraby Early Learning Centre – 4.7km
45	New Start Childcare Centre – 5.5km



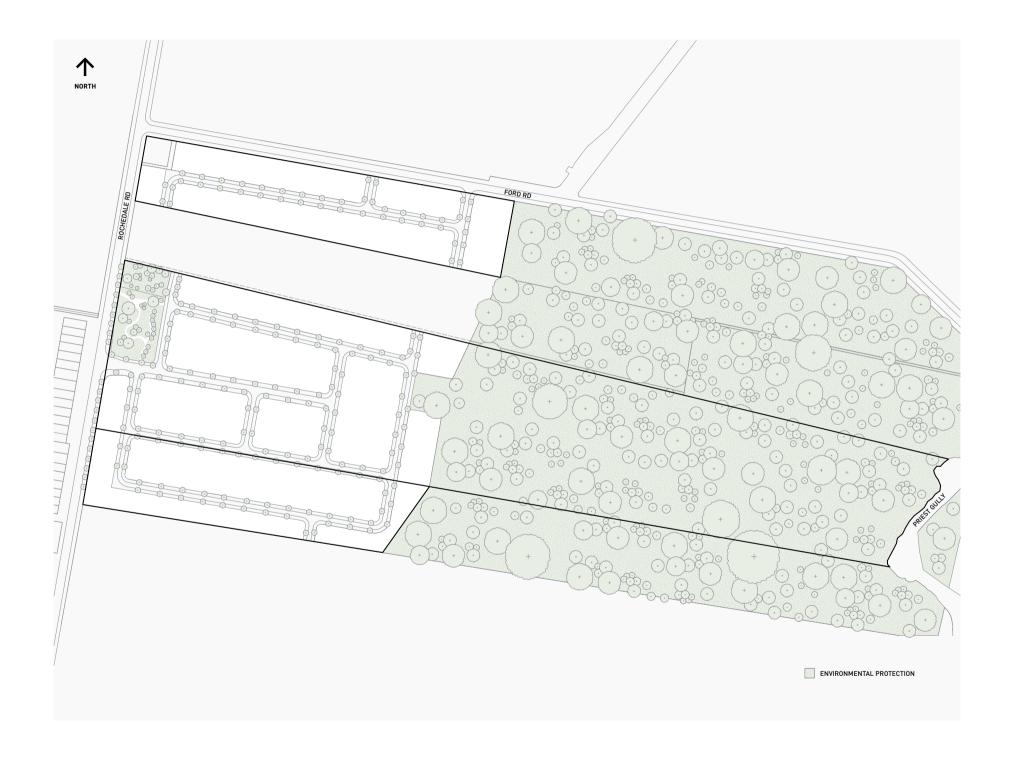
ALL IMAGES ARE INDICATIVE ONLY.

This prestigious and esteemed location will be defined by a modern design aesthetic to create Rochedale's most sought after address.

An open plan community design interlinks sweeping tree-lined boulevards and bike paths with easy access pedestrian footpaths and a number of eco-friendly green spaces. An expansive park area incorporates picnic facilities as well as a nature inspired playground to entertain the young and young at heart.

A FUN AND SAFE COMMUNITY FOR THE FAMILY TO ENJOY





# Experience the pinnacle of the Arise master planned community.

Carefully considered to reflect The Pinnacle's own distinct identity within Arise, an impressive entry statement landmarked by elegant Kauri Pines welcomes residents and guests into the community, while a differing selection of native plants characterise each street to reinforce the notion that The Pinnacle has been designed with sustainability and innovation at the forefront.

A DISTINCTLY NATURAL ENVIRONMENT









IMAGE IS INDICATIVE ONLY.

# A community of the future, grounded by the stunning natural landscape of South East Queensland.

Encircled by a unique setting, The Pinnacle adjoins protected bushland to the east, inviting gentle breezes in and creating a dynamic living environment where vibrant neighbourhood converges with the beauty of nature. To ensure the vision of your dream home becomes a reality, you will have the ability to customise your homesite to suit your unique life and style.

THE LIVING DESIGN PRINCIPLES

Pask Group have consistently encouraged a high standard of development across each of our residential communities through protective covenants and design guidelines known as Living Design Principles. These guidelines mean your investment will always be protected whilst still having the flexibility to explore all build and design options available to you in order to make sure you select the most suitable professional builder for your new home.

Complimentary to the investment Pask Group has made in delivering premium landscaping and parks, these guidelines have been put in place to protect your investment into the future by ensuring a consistent level of quality is maintained across housing and landscaping throughout the estate.

### Delivering Premium Residential Communities For Over 50 Years

Pask Group is a leading, multi-award winning developer in Queensland and Victoria. We have a reputation for quality that's been over 50 years in the making, and a legacy of more than 100 premium residential communities that generations of Australians are delighted to call home.

Established in 1969, we are a family-owned business. True to the vision of our founder, Nev Pask, we foster a culture that promotes excellence and commitment to quality. Our customers buy with confidence, knowing that over half a century of experience is invested in every project.

CREATING COMMUNITIES FOR GENERATIONS

1980–1989 REGENCY PARK Redcliffe, Queensland | CALLIANDRA VILLAS Mt Gravatt East, Queensland | SPRINGWOOD ESTATE Springwood,
Queensland | PANORAMA VISTA Holland Park, Queensland 1990–1999 HERITAGE PARK Strathpine, Queensland | ISLAND QUAYS Gold Coast,
Queensland | CANNONVALE HEIGHTS Airlie Beach, Queensland | STRETTON GARDENS Stretton, Queensland | SUNBRIGHT VILLAS Southport, Queensland |
SOVEREIGN GARDENS Wishart, Queensland | SINNAMON PARK ESTATE Sinnamon Park, Queensland | SEABRAE APARTMENTS Redcliffe, Queensland |
THE AVENUE Sunnybank Hills, Queensland | THE GREENS Rowville, Victoria 2000 ORCHARD HEIGHTS Kuraby, Queensland | SOVEREIGN HEIGHTS
Thornlands, Queensland 2002 REGENCY HEIGHTS Eight Mile Plains, Queensland | EDEN RISE ESTATE Berwick, Victoria







Windaroo Outlook, Bahr's Scrub, Queensland

Millswyn, South Yarra, Victoria

Circa 1886, Clyde North, Victoria

2003 PARADISE SHORES Mackay, Queensland | CHANCELLOR PARK Sippy Downs, Queensland | AXIA APARTMENTS Coorparoo, Queensland |

THE SANCTUARY Keysborough, Victoria 2005 MONTRUSE Calamvale, Queensland | EDEN RISE VILLAGE SHOPPING CENTRE Victoria 2006

LEVINGTON Eight Mile Plains, Queensland | AFFINITY Berwick, Victoria | BRUSHWOOD GREEN Forest Lake, Queensland 2007 WINDAROO OUTLOOK

Bahrs Scrub, Queensland 2008 PALISADES South Morang, Victoria 2010 PROVIDENCE Greenvale, Victoria | THE RETREAT AT YANDINA

Yandina, Queensland 2011 ARISE Rochedale, Queensland 2012 CIRCA 1886 Clyde North, Victoria 2016 MILLSWYN South Yarra, Victoria | HARK Berwick, Victoria 2017 THE MAPLES Greenvale, Victoria 2020 THE PINNACLE Rochedale, Queensland

At Pask Group we pride ourselves on meeting our commitments, taking a long term view, and forming enduring and trusted relationships with our customers. Since commencement of the project, Pask Group have made a continued investment in quality outcomes such as generous open spaces, community parks and sub-tropical landscaping, which has resulted in one of the finest masterplanned communities in Brisbane, now home to over 1500 residents.

Pask Group's ongoing commitment to quality and sustainability at Arise has also contributed to the growth of Rochedale's median house price, which has now surpassed \$1million.

TOGETHER, WE ARE CREATING COMMUNITIES FOR GENERATIONS.





ALL IMAGES ARE INDICATIVE ONLY.

### **PASK**GROUP\*\*

Contact our sales team for more information

Ross Cahill 0407 650 621 Sam Chung 0435 126 962

sales@ariserochedale.com.au

#### ariseatrochedale.com.au

Sales and Information Centre I Phoenix St, Rochedale Queensland 4123. Tel 07 3423 1797

#### DISCLA

Information contained within this document is believed to be accurate as at October 2020 but may change at any time without notice. No warranty or representation (implied or express) is given as to the accuracy, reliability or completeness of the information contained in this document. To the extent permitted by law, NPD Management Pty Ltd ACN 088 099 254, its related bodies corporate, their officers, employees, and agents exclude all liability for any inaccuracies in, or incompleteness of, the information included in this document or for any loss or damage (including special, indirect, or consequential loss or damage (including special, indirect, or consequential loss or damage such as loss of revenue or profit) to any person which arises as a result of any use of or reliance on the information contained in this document or otherwise in connection with it. Prospective purchasers should undertake their own independent enquiries for their own benefit and satisfaction before proceeding with any investment. Any investment will be subject to the terms of any contract of sale and formal disclosure statements.

